

# **CardValet**

## What is CardValet?

INTRODUCING

YOUR DEBIT CARD AT YOUR CONTROL

SWACU Cardholders use CardValet to:

- Turn your SWACU debit card on and off.
- Set locations establishing where the card can be used. (These do not override blocked countries)
- Restrict transactions based on merchant type.
- Establish transaction amount limits.
- Schedule alerts for certain transaction types.

#### What phones are supported?

CardValet will generally support the current and 2 previous versions of the operating systems for:

- Apple iOS Devices
- Android-Based Devices
- Not designed for use on tablets

#### Where can CardValet be downloaded?

The CardValet application is available on the Apple App Store and Google Play Store.



## What is CardValet's Privacy and Security?

CardValet has incorporated several features in order to preserve cardholder security:

- CardValet does not maintain a history of cardholder locations. GPS locations are used for the purpose of correlating with the merchant location when you do a transaction. This location is not stored and is transient in the CardValet server.
- The CardValet application does not forward any card or account numbers within the alerts. The app displays only masked card and masked transaction account numbers, i.e., showing only the last four digits.
- As a security precaution, the application's default setting is set to automatically log out a cardholder after 5 minutes of inactivity.

How many attempts does a user get before being locked out of CardValet? User is locked out after 3 attempts.

How long is the security code valid for when a user selects "Reset Password"? The security code is valid for 15 minutes.





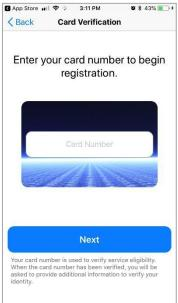
# If you forget your "Username", please call Card Services at 800-262-5325 for assistance.

## How to Register Your Card

**Step 1:** To use CardValet, you must first register at least one card. Select "New User" to start the registration process.



**Step 2:** You will be prompted to enter their 16-digit card number.







**Please Note:** If you enter information incorrectly three times, registration is suspended for 30 minutes. If you enter any of the card information incorrectly another three times, you will be blocked from registration and must contact SWACU to be reset.

**Step 3:** Once you enter a valid card number, you'll be prompted for security verification information including:

- Security Code Mastercard: CVC2 or Visa: CVV2
- Card Expiration Date
- Street Address the card is registered under (first 50 characters) Primary Card for Debit
- Zip Code



**Step 4:** As an additional security measure, the system will use a second authentication factor. The app will prompt for the last 4 digits of the primary's Social Security Number (SSN).







**Step 5:** After successfully entering their authentication information, you will be asked to accept the Terms and Conditions and Privacy Policy to complete the registration process.

App Store المالي \$ 13 PM ¥ 47% (1) + Terms & Conditions	G App Store III
CardValet Terms of Use	<b>Privacy Policy for the CardValet Service</b> (Effective as of September 22, 2014)
THIS IS A LEGAL AGREEMENT BETWEEN YOU AND THE FINANCIAL INSTITUTION THAT ISSUED YOU THE PAYMENT CARD THAT YOU REGISTER WITHIN THIS APPLICATION ("Financial Institution"), stating the terms and conditions that govern your use of the CardValet mobile application (the "App") and the associated CardValet services (the "Services"). This agreement, together with all updates, additional terms, software licenses, the Privacy Policy and all of Financial Institution's related rules and policies,	1. Introduction. This Privacy Policy describes the types of "Personal Information" (information that is identifiable to a particular person) that is collected (directly or through service providers) in connection with the CardValet downloadable application ("App") and related services (collectively, the "Service") offered by your financial institution ("we" or "us"). This Privacy Policy is intended to supplement the disclosures in any Privacy Policy that you may have already been presented by us in connection with online banking or other services.
collectively constitute the "Agreement" between you and Financial Institution. By downloading or using the App, you are indicating that you agree to the Agreement. If you do not agree to these terms, do not download or use the App. You must accept and abide by these terms as presented to you – changes, additions, or deletions are not acceptable, and Financial Institution may refuse access to the App or the Services for noncompliance with any part of this	2. Eligibility. The Service is offered only to individual residents of the United States, excluding its territories, who can form legally binding contracts under applicable law. Without limiting the foregoing, the Service is not offered to minors. Other restrictions and eligibility requirements for the Service apply as described in the Card Valet Terms of Use. We do not knowingly collect any Personal Information from or about individuals under 18 vears of age. Please do not
Accept	Accept
Decline	Decline

**Step 6:** Next, you will be prompted to create a user profile by specifying a login name and password. System recommendations for a login name based on a combination of their first and last name; they can select one of the suggested names or create their own.

Password must be at least 8 characters, and must contain at least:

- 1 upper case character
- 1 lower case character
- 1 number
- 1 special character

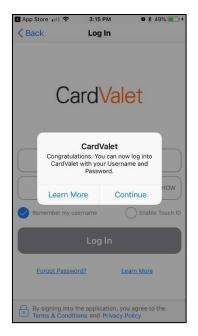
**Step 7:** You will enter an email address, which the app will use to send information to reset password if they subsequently trigger the Forgot Password functionality. They will also be prompted to enter their full name. The name entered will be used for displaying in the app.





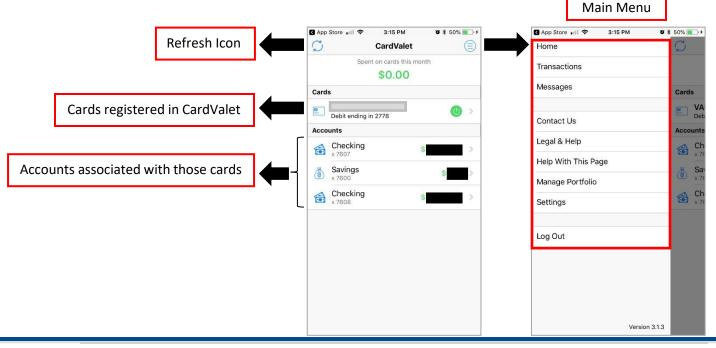
**Step 8:** The app will display a confirmation message. Tap on "Continue" to be taken to the Login page to login with the newly created credentials.

Every time you log on, your financial institution's name will display and they will be prompted to provide login credentials.



## CardValet's Landing Page

When a you log in to CardValet, the below screen will be the landing page.







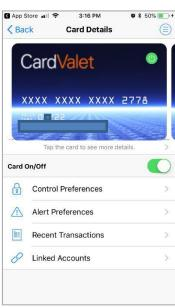
#### **Please Note**

If you are seeing a second card balance and have not added that second card, please call Card Services at 800-262-5325. Card Services will remove the second account.

When you tap on the arrow next to a card, you'll be taken to the **Card Details** page.

From this screen, you can also select:

- Control Preferences
- Alert Preferences
- Recent Transactions
- Linked Accounts



Tapping on the card image flips the card over and shows additional card details.

	r lite	10:07 AM	07∦ 18		
Bad	ck	Card Details			
Т	otal Spend		\$0.00		
C	ard Status		Active		
D	leposits		\$0.00		
R	ecurring		\$0.00		
ard (	On/Off		(		
0	Control	Preferences			
<u>^</u>	Alert Pr	eferences			
	Recent	Transactions			
	12.1.1	Accounts			





## Touching the Card **On/Off** slide will turn the card on or off.

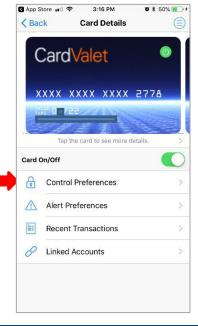
🖸 App S	itore 🖬 🗢 3:16 PM 🛛 🖲 🕷	50% 🔲 🔸	etti AT&I	r lte 10:0	08 AM 🛛 🖉 🖇	16%	atl AT	&T LTE	10:09 AM	<b>0</b> \$ 16	%
< Bac	ck Card Details		< Bac	ck Card	Details		<в	ack	Card Details	5	
	Cord /olat		Т	otal Spend	\$0	.00		Total Spend		\$0.00	
	CardValet		C	ard Status	Act	ive		Card Status		Active	
				eposits	\$0	_		Deposits		\$0.00	
v	XXX XXXX XXXX 277	n	R	ecurring	\$0	.00		Recurring		\$0.00	
	W D Y22										
	Tap the card to see more details.	<u> </u>		Are you sure you	Valet want to turn your				CardValet		
Card C	Dn/Off		Card 0	recurring payments	actions, except for s, will be denied until r card back on.	$\supset$	Card		u sure you want to card on?	turn your	$\bigcirc$
₽	Control Preferences		P	No	Yes	>	e	N	0	Yes	>
	Alert Preferences	>		Alert Preference	es	>		Alert Pr	eferences		>
	Recent Transactions	>		Recent Transac	tions	>	<u>iii</u>	Recent	Transactions		>
D	Linked Accounts	>	P	Linked Account	s	>	6.	Linked	Accounts		>

Once the card has been turned off, the control logo on the card changes color from green to red. Card slide will show white, and no transactions (other than previously approved recurring payments and deposits or credits) will be authorized.

## **Control Preferences**

CardValet also supports transaction controls that can be customized by each cardholder to deny certain types of transactions as defined by you. Controls can be used to control spending for dependent or employee cards, and can also be used to reduce the chance of fraudulent

#### transactions.



When you tap on "Control Preferences" from the "Card Details" page you will be able to set transaction controls based on:

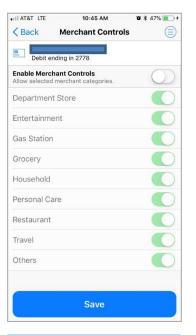
- Locations
- Merchant Types
- Transaction Types
- Spend Limits

•TI AT	T LTE 10:45 AM	🛛 💲 47% 🔳 🖓
< Ba	ck Control Preferences	
<b>68</b> 222	Debit ending in 2778	
	Locations Disabled	>
	Merchant Types Disabled	>
	Transaction Types Disabled	>
ch	Spend Limits Disabled	>
	Tell me more	

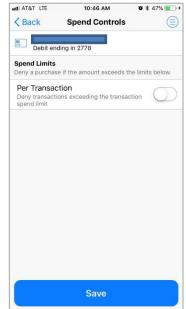




AT&T LTE	10:45 AM	0 \$ 47	1% 🔳 🖓
K Back	ocation Control	s	
-			
Debit endin	g in 2778		
Manage Locatio	ns		
My Location			_
	actions are denied if d ations don't match.	levice (	
My Regions			
	actions are denied if n e selected regions.	nerchant (	
International			
	dence: United States		_
denied outside se	n-store transactions a elected countries. If yo s, all international in-s denied.	ou don't	



AT&T LTE	10:46 AM	• * 47% 🔳 • •
<b>〈</b> Back	Transaction Contro	ols 🗐
Debit e	ending in 2778	
	saction Controls d transaction types.	$\bigcirc$
n Store		
eCommerc	e	
Mail/Phone	e Order	
ATM		



**Location Controls** can be established to restrict transactions performed outside of certain areas.

• Only cover in-store transactions as card not present transactions bypass the locationbased preferences.

The app determines the user's location by:

• Assuming that the user will always carry the phone that has been set as "Primary Device".

• Using the phone's location as a proxy for the user's location.

• CardValet can be used internationally.

Merchant Controls can be set for several types of merchants including:

- Department stores
- Movies, theater, games
- Gas stations
- Grocery stores, pharmacies
- Household contractors, home improvement stores
- Personal Care stores
- Restaurants
- Airlines, trains, taxis, hotels
- All other merchant types

**Transaction Controls** allows user to enable certain transaction types.

- In Store
- eCommerce
- Mail/Phone Order
- ATM

Establish **Spend Limits** from the Control Preferences screen.

• Tapping "Per Transaction" slider to ON will display the amount field, where the user can enter the threshold amount.

 Any transactions over this amount will be denied.

• Tap "Save" for the Spend Limits control policy to take effect.





## **Alerts Preferences**

You can tailor their Alert Preferences to their spending patterns and use them to notify you of unusual purchases via the Mobile App.

Alert Preferences fall into four categories:

- Locations
- Merchant Categories
- Transaction Types
- Spend Limits

III AT8	&T LTE	11:33 A	м	<b>0</b> \$ 90%	
< Ba	ack	Alert Prefe	rences		
<b>68</b>	Debit en	ding in 2778			
Send	alerts fo	r	All Tra	ansactions	$\sim$
	Locatio Disabled				
	Mercha Disabled	ant Types			
	Transa Disabled	ction Types			
a'n	Spend Disabled				
		(i) Tell m	ie more		

You must enable a category to access the alerts associated with it. Enable each alert type within that category for which you want to receive alerts.

Each time your card is used for a transaction, your Alert Preference settings are checked against the purchase to determine if it should generate an alert.

## The Type of Calls Card Services will handle...

- Declines due to custom rules
- Registration lock out
- Locating user ID
- Removing custom rules
- Email address used for registration/update email address
- Activity completed within the app
- Disabling a user/unsubscribing
- Push notification test
- Turning card off/on

#### Things to Know...

How many cards can be added in Card Valet? As many as the member has with SWACU.

If a card gets blocked for suspicious activity can it be turned back on in Card Valet? No.

Can Card Valet control international travel and unblock countries that SWACU blocks? No.